www.jchps.com

Journal of Chemical and Pharmaceutical Sciences

A Perspective Approach on Chemistry of Nanomaterials – Present and Future

K. Nagaraja Setty*

Silver Jubilee Govt. College (A), Kurnool, Andhra Pradesh, India

*Corresponding author: E-Mail: kns1196@gmail.com

ABSTRACT

Nanomaterials are foundations of nanoscience and nanotechnology. Nanostructure science and innovation is an expansive and interdisciplinary territory of innovative work movement that has been becoming hazardously worldwide in the previous couple of years. It has the potential for changing the routes in which materials and items are made and the reach and nature of functionalities that can be gotten to. It is as of now having a huge business sway, which will assuredly increase in the future. Chemistry plays a major part in the science of nanomaterials. The three vital classes of nanomaterials are zero-dimensional nanocrystals, one-dimensional nanotubes what's more, nanowires. Furthermore, there are two-dimensional nanowalls and nanofilms. An assortment of substance strategies have been utilized for the blend of inorganic nanoparticles, nanotubes and nanowires. These materials have been portrayed by electron microscopy, spectroscopic methods and diffraction strategies. Chemical modification, surface functionalization and also self-get together constitute an essential region of the science of nanomaterials. Nanomaterials display properties identified with their size and shape. Other than such quantum properties, a few different elements of these materials are of scholastic and mechanical interest. Common of these are field discharge, gas detecting, restorative diagnostics, transistor activity, lasing conduct, photovoltaic properties and synergist properties. This paper describes the perspective approach on chemistry of nanomaterials.

KEY WORDS: Nanomaterials, Nanotechnology, Nanoscience, Nanocrystals, Chemistry of Nanomaterials.

1. INTRODUCTION

Nanoscale materials are defined as a set of substances where at least one dimension is less than approximately 100 nanometers. A nanometer is one millionth of a millimeter - approximately 100,000 times smaller than the diameter of a human hair. Nanomaterials are of interest because at this scale unique optical, magnetic, electrical, and other properties emerge. These emergent properties have the potential for great impacts in electronics, medicine, and other fields.

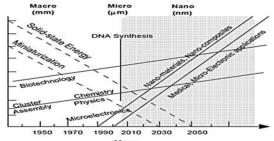


Figure.1. Evolution of science and technology and the future

Nanoscale materials are characterized as an arrangement of substances where no less than one measurement is not exactly around 100 nanometers. A nanometer is one millionth of a millimeter - roughly 100,000 times littler than the distance across of a human hair. Nanomaterials are of interest on the grounds that at this scale one of a kind optical, attractive, electrical, and different properties rise. These new properties have the potential for extraordinary effects in gadgets, pharmaceutical, and different fields.

Nanomaterials are as of now in business use, with some having been accessible for quite a long while or decades. The scope of business items accessible today is extremely expansive, including stain-safe and sans wrinkle materials, makeup, sunscreens, hardware, paints and varnishes. Nanocoatings and nanocomposites are discovering utilizes as a part of assorted buyer items, for example, windows, sports gear, bikes and cars. There are novel UV-blocking coatings on glass bottles which shield drinks from harm by daylight, and more enduring tennis balls utilizing butylrubber/nano-mud composites. Nanoscale titanium dioxide, for case, is discovering applications in beautifying agents, sun-piece creams and self-cleaning windows, and nanoscale silica is being utilized as filler as a part of a scope of items, including makeup and dental fillings.

Nanomaterials have to a great degree little size which having no less than one measurement 100 nm or less. Nanomaterials can be nanoscale in one measurement (eg. surface movies), two measurements (eg. strands or fibres), or three dimensions (eg. particles). They can exist in single, fused, aggregated or agglomerated forms with spherical, tubular, and sporadic shapes. Normal sorts of nanomaterials incorporate nanotubes, dendrimers, quantum spots what's more, fullerenes. Nanomaterials have applications in the field of nanotechnology, and shows distinctive physical

Print ISSN: 0974-2115

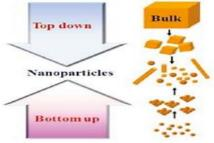
www.jchps.com

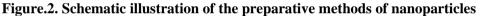
Journal of Chemical and Pharmaceutical Sciences

chemical characteristics from ordinary chemicals (i.e., silver nano, carbon nanotube, fullerene, photocatalyst, carbon nano, silica).

Today nanophase building extends in a quickly developing number of basic and useful materials, both inorganic and natural, permitting to control mechanical, synergist, electric, attractive, optical and electronic capacities. The creation of nanophase or bunch amassed materials is normally based upon the making of isolated little groups which then are combined into a mass like material or on their implanting into minimized fluid or strong network materials. e.g. nanophase silicon, which varies from typical silicon in physical and electronic properties, could be connected to plainly visible semiconductor procedures to make new gadgets. Case in point, when customary glass is doped with quantized semiconductor "colloids," it turns into a superior optical medium with potential applications in optical figuring.

Nanomaterial - Synthesis and Processing: Nanomaterials deal with very fine structures: a nanometer is a billionth of a meter. This indeed allows us to think in both the 'bottom up' or the 'top down' approaches (Fig. 5) to synthesize nanomaterials, i.e. either to assemble atoms together or to dis-assemble (break, or dissociate) bulk solids into finer pieces until they are constituted of only a few atoms. This domain is a pure example of interdisciplinary work encompassing physics, chemistry, and engineering upto medicine.





Methods for creating nanostructures: There are a wide range of methods for making nanostructures: obviously, macromolecules or nanoparticles or bucky balls or nanotubes thus on can be combined falsely for certain particular materials. They can likewise be masterminded by techniques in view of harmony or close balance thermodynamics, for example, strategies for self-association and self-get together (now and again additionally called bio-mimetic procedures). Utilizing these techniques, orchestrated materials can be organized into helpful shapes so that at last the material can be connected to a specific application.

Wet Chemical Synthesis of Nanomaterials: In principle we can classify the wet chemical synthesis of nanomaterials into two broad groups:

The top down method: where single crystals are etched in an aqueous solution for producing nanomaterials, For example, the synthesis of porous silicon by electrochemical etching.

The bottom up method: consisting of sol-gel method, precipitation etc. where materials containing the desired precursors are mixed in a controlled fashion to form a colloidal solution.

Properties of Nanomaterials: Nanomaterials have the basic elements in the middle of those of atoms and the massmaterials. While most microstructured materials have comparable properties to the comparing mass materials, the properties of materials with nanometer measurements are fundamentally unique in relation to those of molecules and masses materials. This is chiefly due to the nanometer size of the materials which render them:

- Vast portion of surface molecules;
- High surface vitality;
- Spatial confinement;
- Decreased defects, which don't exist in the relating mass materials.

Because of their small dimensions, nanomaterials have greatly extensive surface range to volume proportion, which makes a huge to be the surface or interfacial molecules, bringing about additional "surface" dependent material properties. Particularly when the sizes of nanomaterials are similar to length, the whole material will be influenced by the surface properties of nanomaterials. This thusly may upgrade or alter the properties of the mass materials. For instance, metallic nanoparticles can be utilized as exceptionally dynamic impetuses. Compound sensors from nanoparticles and nanowires upgraded the affectability and sensor selectivity. The nanometer highlight sizes of nanomaterials likewise have spatial control impact on the materials, which bring the quantum impacts.

2. CONCLUSION

Nanomaterials have, to a great degree substantial grain limits with respect to their grain size. Subsequently, they are exceptionally dynamic as far as their chemical, physical, and mechanical properties. Because of their chemical activity, nanomaterials can be utilized as catalysts to respond with such noxious and toxic gasses as carbon monoxide and nitrogen oxide in vehicle exhaust systems and force era hardware to avoid natural contamination

January - March 2017

www.jchps.com

Print ISSN: 0974-2115

Journal of Chemical and Pharmaceutical Sciences

emerging from blazing gas and coal. A most recent couple of years a few new innovations have been produced for the treatment of different infections. The utilization of nanotechnology in creating nanocarriers for medication conveyance is bringing loads of trust and eagerness in the field of medication conveyance research. Nanoscale drug conveyance gadgets display a few favorable circumstances which show higher intracellular uptake than the other ordinary type of medication conveyance frameworks. Nanocarriers can be conjugated with a legend for example, counteracting agent to support a focused on helpful methodology. The void infection capsids are moreover, being attempted to use for conveying drugs as another helpful procedure. Along these lines, nanoscale size medication conveyance frameworks may alter the whole medication treatment methodology and convey it to another tallness in not so distant future. Be that as it may, danger worries of the nuances, details ought not be overlooked. Full verification strategies ought to be set up to assess both the transient and long-term harmfulness examination of the nanosize drug conveyance frameworks.

REFERENCES

Balogh L, Why do we have so many definitions for nanoscience and nanotechnology? Nanomed Nanotechnol Biol Med, 6, 2010, 397-398.

Eswaraiah V, Jyothirmayee Aravind SS, and Ramaprabhu S, Top down method for synthesis of highly conducting graphene by exfoliation of graphite oxide using focused solar radiation, Journal of Materials Chemistry, 21 (19), 2011, 6800-6803.

Jandt KD, Sigusch BW, Future perspectives of resin-based dental materials, Dent Mater, 25, 2009, 1001-1006.

Kanaparthy R, Kanaparthy A, The changing face of dentistry: nanotechnology, Int J Nanomedicine, 6, 2011, 2799-2804.

Sahoo SK, Parveen S, Panda JJ, The present and future of nanotechnology in human health care, Nanomed Nanotechnol Biol Med, 3, 2007, 20-31.